2.0

1.0

PG01 Series Single Row Board Mount Pin Header

歯

圕

歯

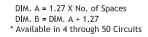
1.27mm(.050") Center Spacing

啣 阃

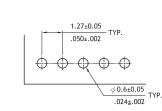
В

- O Mates with PF01 Series
- © Engineering No's: CH01 Series

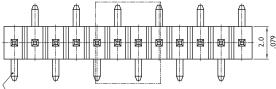








Recommended P.C. Board Layout

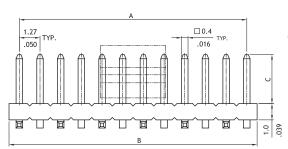


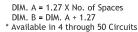
016

1ST Circuit Position

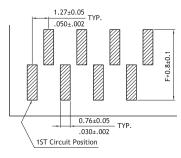
1.27 TYP.

050









Recommend P.C. Board Layout

00 - 0

0

0

0

6

Ordering Code

- Series No.
- O Circuits: 04 to 50
- Plating code:
 - 2= Gold flash over Nickel plated
 - * Optional plating available but MOQ requested
- Tail & Mounting Style: V= Straight DIP type M= Straight SMT type

0

PG01

- Insulator Material & Color: 1= LCP, Color Black
- **6** Other options: 00= Standard
- Pin Size:

€

2

0

50

0= Original design

0

V

6

1

- ③ 0= Without Pick & Place Pad (Tube packing) P= With Pick & Place Pad (Tape & Reel)
 - * Number 7 and 8 only for SMT Type

Pick & Place Pad

Prolex